

TRUE MANUFACTURING CO., INC. • U.S.A. FOODSERVICE DIVISION • 2001 East Terra Lane • O'Fallon, Missouri 63366-4434 ph. 636.240.2400 • toll free 800.325.6152 • fax 636.272.2408 • parts fax 636.272.9471 • www.truemfg.com

ROJECT <b>N</b> AME		LOCATION			AIA #
Ітем #		QTY	Model #	MODEL #	
	CEDIEC	®			STR2DT-4HS
		DUAL TEMPERATURE REFRIC	GERATOR/ERFEZER	Exterior	Stainless steel door, front & sides.
models	STR2DT-4HS	STA2DT-4HS	STG2DT-4HS	Interior	Stainless steel side walls, back floor, door liner, & ceiling.
				Shelving	(1) Interior kit option included
					per full section.
					1.
	inu.			Exterior	per full section. <b>STA2DT-4HS</b> Stainless steel door, front & sides.
				Exterior Interior	STA2DT-4HS Stainless steel door, front

STG2DT-4HS				
Exterior	Stainless steel door, with matching aluminum sides.			
Interior	Aluminum side walls & back. Stainless steel floor & ceiling.			
Shelving	(3) Heavy duty, PVC coated, wire shelves per section.			

SPECIFICATIONS				
Dimensions	in.	mm.		
Length	52%	1337		
Depth	33¾	858		
Height	77¾	1975		
Electrical	U.S.	International		
HP Refrig.	1⁄3			
HP Freezer	1⁄2			
Amps	11.6	N/A		
Voltage	115/60/1			
NEMA	5-20P			
Cord Length	9 ft.	2.74 M.		

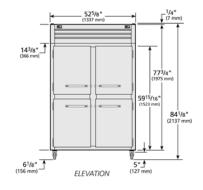
#### 115/60/1 NEMA-5-20R

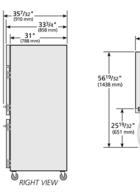
\* Height does not include 6½" (156 mm) for castors or 6" (153 mm) for optional legs. Height does not include ¼" (7mm) for system mechanical components. † Depth does not include 1½ for door handle.

 $Specifications \ subject \ to \ change \ without \ notice.$  Chart dimensions are rounded up to the nearest %" (millimeters rounded up to the next whole number).

	c Wus Approvals Available at	Approvals		
7/20 Printed in U.S.A.	Printed in U.S.A.		Printed in U.S.A.	7/20

plan view





Π

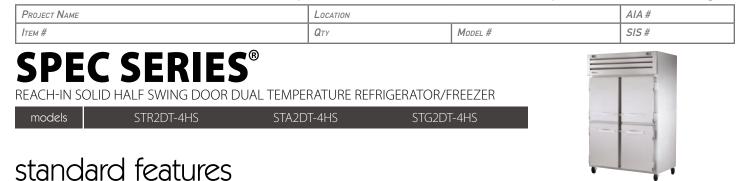


525/8" (1337 mm)

33<sup>3</sup>/4"

23<sup>1</sup>/32" (585 mm)

TRUE MANUFACTURING CO., INC. • U.S.A. FOODSERVICE DIVISION • 2001 East Terra Lane • O'Fallon, Missouri 63366-4434 ph. 636.240.2400 • toll free 800.325.6152 • fax 636.272.2408 • parts fax 636.272.9471 • www.truemfg.com



# **REFRIGERATION SYSTEM**

TIP

- Two independent, self contained refrigeration systems; CFC free, environmentally friendly and factory balanced.
- R134A refrigerator refrigerant -R404A freezer refrigerant.
- High capacity, factory balanced system that maintains 33°F to 38°F (.5°C to 3.3°C) in the refrigerator section (Refrigerator on left side) and -10°F (-23.3°C) in the freezer section (Freezer on right side).
- State of the art, electronically commutated evaporator and condenser fan motors. ECM motors operate at higher peak efficiencies and move a more consistent volume of air which produces less heat, reduces energy consumption and provides greater motor reliability.
- Top mounted refrigeration system with evaporator positioned out of food zone to maximize capacity.
- Freezer features automatic defrost system, time-initiated, timeterminated.
- Automatic evaporator fan motor delay during defrost cycle.

# CABINET CONSTRUCTION

- Insulation entire cabinet structure and solid door are foamed-in-place using Ecomate. A high density, polyurethane insulation that has zero ozone depletion potential (ODP) and zero global warming potential (GWP).
- 5" (127 mm) diameter plate castors locks provided on front set.

### DOORS

- Lifetime guaranteed bolt style door locks standard.
- Lifetime guaranteed heavy duty all metal working door handles.
- Positive seal self-closing doors with 120° stay open feature. Lifetime guaranteed external cam lift door hinges, four (4) per door section.
- Magnetic door gaskets of one piece construction, removable without tools for ease of cleaning.

### LIGHTING

- LED interior lighting, safety shielded. **MODEL FEATURES**
- Two (2) exterior digital temperature displays, one for refrigerator section and one for freezer.
- Evaporator epoxy coated to eliminate the potential of corrosion
- Curb mounting ready.
- NSF/ANSI Standard 7 compliant for open food product.

# **ELECTRICAL**

 Unit completely pre-wired at factory and ready for final connection to a 115/60/1 phase, 20 amp dedicated outlet. Cord and plug set included.

### **OPTIONAL FEATURES/** ACCESSORIES

(upcharge & lead times may apply)

- 6" (153 mm) standard legs.
- 6" (153 mm) seismic/flanged legs.
- 6" (153 mm) stainless steel legs.
- Field reversible hinge.
- Additional shelves.
- Stainless back. (STR, STA, STG)

# SHELVING KIT OPTIONS

- STR series kits factory installed at no charge. STA & STG series kits field installed, upcharge applies, lead times may apply.
- Kit #1: Nine (9) sets of #1 type tray slides and pilasters (field installed), bottom support of one (1) 18"L x 26"D (458 mm x 661 mm) pan or two (2) 14"L x 18"D (356 mm x 458 mm) pans.
- Kit #2: One (1) set half-section #2 steel rod tray slides and pilasters (field installed), rim support of one (1) 18"L x 26"D (458 mm x 661 mm) pan.
- Kit #3: Six (6) sets of universal type tray slides and pilasters (field installed), bottom support of one (1) 18"L x 26"D (458 mm x 661 mm) pan, two (2) 14"L x 18"D (356 mm x 458 mm) pans or two (2) 12"L x 20"D (305 mm x 508 mm) pans.
- Kit #4: Three (3) chrome shelves 26 5/16 "L x 21 %16 "D (669 mm x 548 mm). Optional wall mounted shelf support pilasters (field installed) with four (4) shelf clips per shelf available; adjustable on  $\frac{1}{2}$ " (13 mm) increments (must order at time of cabinet order).
- Additional kit option components available individually.

# WARRANTY\*

Three year warranty on all parts and labor and an additional 2 year warranty on compressor. (Ú.S.A. only)

\*RESIDENTIAL APPLICATIONS: TRUE assumes no liability for parts or labor coverage for component failure, factory defect or any other damages for units installed in non-commercial foodservice or residential applications.

METRIC DIMENSIONS ROUNDED UP TO THE NEAREST WHOLE MILLIMETER SPECIFICATIONS SUBJECT TO CHANGE WITHOUT NOTICE

KCL	Model	Elevation	Right	Plan	3D	Back
	ST( )2DT-4HS					