

PROJECT NAME	Location		AIA#
ITEM #	QTY	Model #	SIS#

# **SPEC SERIES**®

ROLL-IN SOLID SWING DOOR FREEZER

models STR2FRI-2S

$\cdot \cdot \cdot \cdot \cdot \wedge$	נו ור	I-2S
$\rightarrow$ 1 $\mu$	$^{\prime}$ /FK	1-/ /

STG2FRI-2S

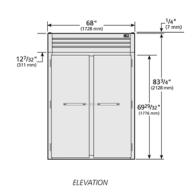


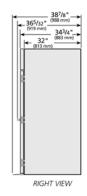
STR2FRI-2S		
Exterior	Stainless steel door, front & sides.	
Interior	Stainless steel side walls, back, floor, door liner, & ceiling.	

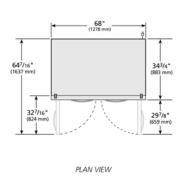
STA2FRI-2S		
Exterior	Stainless steel door, front & sides.	
Interior	Aluminum side walls & back. Stainless steel floor & ceiling.	

STG2FRI-2S		
Exterior	Stainless steel door, with matching aluminum sides.	
Interior	Aluminum side walls & back. Stainless steel floor & ceiling.	

### plan view







 $Specifications \ subject \ to \ change \ without \ notice.$  Chart dimensions are rounded up to the nearest  $\frac{1}{6}$ " (millimeters rounded up to the next whole number).

SPECIFICATIONS			
Dimensions	in.	mm.	
Length	68	1728	
Depth	34¾	883	
Height	83¾	2128	
Electrical	U.S.	International	
Horsepower	11/5	N/A	
Amps	8.0	N/A	
Voltage	115/208-230/	60	
NEMA	14-20P		
Cord Length	9 ft.	2.74 M.	



#### 115/208-230/1 NEMA-14-20R

- † Depth does not include 4¼" (108 mm) for ramp
- for ramp.

  \* Height does not include 1" (26 mm) for system mechanical components.

  Note: Requires 115/208-230/60Hz, single phase, 3 pole, 4 wire circuit.







models

PROJECT NAME	LOCATION		AIA#
ITEM #	QTY	MODEL #	SIS#

## SPEC SERIES®

ROLL-IN SOLID SWING DOOR FREEZER

OLE II V SOCIO SVIII VO DOCKT NEEZE

STR2FRI-2S

STA2FRI-2S

STG2FRI-2S



## standard features

#### REFRIGERATION SYSTEM

- Factory engineered, selfcontained, capillary tube system using environmentally friendly (CFC free) 404A refrigerant.
- Extra large evaporator coil balanced with higher horsepower compressor and large condenser maintains -10°F (-23.3°C) cabinet temperature. Ideal for both frozen foods and ice cream.
- Sealed, cast iron, self-lubricating evaporator fan motors and larger fan blades give True rollin's a more efficient low velocity, high volume airflow design. This unique design ensures faster temperature recovery and shorter run times in the busiest of foodservice environments.
- Top mounted refrigeration system with evaporator positioned out of food zone to maximize capacity.
- Automatic defrost system time-initiated, temperatureterminated. Saves energy consumption and provides shortest possible defrost cycle.
- Automatic evaporator fan motor delay during defrost cycle.

#### CABINET CONSTRUCTION

- Insulation entire cabinet structure and solid door are foamed-in-place using a high density, polyurethane insulation that has zero ozone depletion potential (ODP) and zero global warming potential (GWP).
- Designed to accept roll-in racks (inboard castors) with maximum dimensions of 27"L x 29"D x 66"H (686 mm x 737 mm x 1677 mm) (supplied by others).
- One (1) heavy gauge stainless steel ramp.

#### **DOORS**

- Lifetime guaranteed bolt style door locks standard.
- Lifetime guaranteed heavy duty all metal working door handle.
- Positive seal self-closing door with 120° stay open feature.
   Lifetime guaranteed external cam lift door hinges, Three (3) per door section.
- Magnetic door gasket of one piece construction, removable without tools for ease of cleaning.

#### LIGHTING

 Incandescent interior lighting, safety shielded.

#### **MODEL FEATURES**

- Exterior digital temperature display, available with either °F or °C.
- Evaporator epoxy coated to eliminate the potential of corrosion
- Backguard improves airflow.
- Interior bumpers protect cabinet walls from abuse caused by rollin carts.
- NSF/ANSI Standard 7 compliant for open food product.

#### **ELECTRICAL**

 Unit completely pre-wired at factory and ready for final connection to a 115/208-230/60Hz single phase, 3 pole, 4 wire, 20 amp dedicated outlet. Cord and plug set included.

### OPTIONAL FEATURES/ ACCESSORIES

(upcharge & lead times may apply)

- Stainless back. (STR, STA, STG)
- Field reversible hinge.

#### WARRANTY\*

Three year warranty on all parts and labor and an additional 2 year warranty on compressor. (U.S.A. only)

\*RESIDENTIAL APPLICATIONS: TRUE assumes no liability for parts or labor coverage for component failure, factory defect or any other damages for units installed in non-commercial foodservice or residential applications.

METRIC DIMENSIONS ROUNDED UP TO THE NEAREST WHOLE MILLIMETER

SPECIFICATIONS SUBJECT TO CHANGE WITHOUT NOTICE

