

=====

EVEREST

# SIDE MOUNT UNDERCOUNTER REFRIGERATOR SIDE MOUNTED CONDENSING UNIT

Project Name:

Project Location:

Model #:\_ \_\_ Quantity: \_\_\_\_

Available Warehouse:\_

#### ET Series Model: ETWR2



### Refrigeration System

Side mounted, self-contained and fully detachable Blizzard R290 condensing unit uses environmentally friendly, EPA-compliant R290 refrigerant with zero (0) Ozone Depletion Potential (ODP) and three (3) Global Warming Potential (GWP). Blizzard R290 is easily replaceable and requires no on-site brazing.

- Electronically commutated (ECM) fan motors achieve rapid cooling with less energy consumption.
- Full-length air duct system ensures optimal circulation of cold air.
- Time-initiated and temperature-terminated auto defrost cycle for seamless operation.
- Large capacity, corrosion-resistant condenser and evaporator coils.
- Self-maintaining, energy-efficient condensate drain pan requires no external drains or electric heaters.
  High performance, auto-reverse condensare fan motor supports compressor ventilation and condenser coil cleaning. Refer to owner's manual for full maintenance instructions.
- Pressure relief devices allow smooth access to cabinet interior when reopening doors.
- · Pre-wired and ready to plug, 115V/60Hz/1Ph, NEMA 5-15P.

#### **Cabinet Construction**

- Heavy duty stainless steel interior / exterior with rounded corners for a hazard-free workspace.
- Open spaced interior with no walls between compartments.
- 16 gauge, high quality stainless steel worktop.
- Galvanized steel bottom and rear.
- · 2.5" thick high density polyurethane insulation.
- · Four 5" swivel casters with locks on front set.

### Lighting

· Energy efficient silicone coated and shatter-proof LED lighting provides bright, high color illumination with low heat output.

### Doors

- Heavy duty stainless steel interior / exterior.
- 2.5" thick high density polyurethane insulation.
- · Frame heaters prevent exterior moisture build up.
- Self-closing with adjustable torsion system for a positive seal.
- Snap-in magnetic door gasket make cleaning and replacement an easy process.
- High strength, recessed door handles.
- · Pre-installed door locks keep your items safe from theft.

### Shelvina

- · Two epoxy coated, steel wire shelves per section.
- Height adjustable stainless steel clips.

### **Temperature Control**

- Multi-function digital controller with easy to read LED display.
- Factory preset temperature, 35°F. Temperature setting range from 33°F to 54°F.
- Audible overheat protection alarm for compressor and condenser coil.

### Options

- · 4" high stainless steel backsplash for worktop application.
- Additional shelving.
- 3" swivel casters with locks.
- 3.5" 6" height-adjustable and interchangeable legs.
- · NSF Certified Stainless Steel Double Overshelf.



**Operating temperature** range is 33°F ~ 54°F

ISO 9001 Please visit our website for updated Energy Efficiency information

Ref/	Doors	Capacity	Shelves	Refrigerant	HP	Power V-Hz-Ph	Power	Power	Amps	crated	Exterior Dimensions		
Frz/Dual	00013	Cu. Ft.	Gilcives	nonigorani			Anipa	Weight	L	D	H*		
REF	2	18	4	R-290	1/4+	115-60-1	3.5	296 lbs (134kg)	59.25" (1505mm)	31.5" (800mm)	29.25" (743mm)		

(†) Based on evaporating temperature of 23°F (-5°C) & condensing temperature of 131°F (55°C). (►) Product capacity is calculated based on standard industry figures. (★) Reference plan view for clarification on caster/unit height. If dimensions and capacity are critical, please contact Everest Refrigeration. Blizzard R290 replacement is at the sole discretion of Everest Refrigeration. Specifications subject to change without notice.



# SIDE MOUNT UNDERCOUNTER REFRIGERATOR SIDE MOUNTED CONDENSING UNIT

**ET Series** 

# Model: ETWR2

## DIMENSIONAL DATA

#### L 59.25" (1505mm) External Dimensions D 31.5" (800mm) H\* 29.25" (743mm) **Crated Weight** 296 lbs. (134kg) 2 Doors/Drawers/Lids Max Weight Support (LBS) -STORAGE DATA Net Capacity Cu. Ft. 🏲 18 4 Shelves Barrels 20 oz. Bottles -12 oz. Bottles -12 oz. Cans -8" Mugs -# of Pans (Top) -# of Pans (Drawer) -Dividers \_ Trays \_

## **ELECTRICAL DATA**

Voltage	115-60-1
Full Load Amperage	3.5A
Feed Wires with Ground	3
Cord Length	9ft
NEMA Plug Type	<b>••</b> NEMA 5-15P

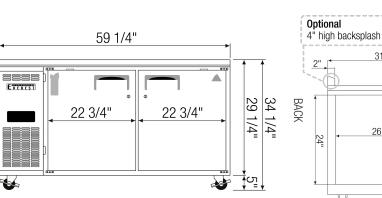
### **REFRIGERATION DATA**

Compressor Mounting	Side
Refrigerant	R-290
Compressor HP	1/4+
BTU/HR <sup>†</sup>	1926

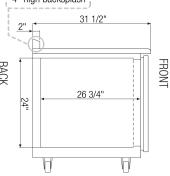
### KEY

D	Door	R	Refrigerator	
L	Lid	REF	Refrigerator	
H	Half Door	F	Freezer	
FD	Full Door	FRZ	Freezer	
SD	Solid Door	DUAL	REF/FRZ Combo	
GD	Glass Door	DR	Drawer	

	Elevation	Right	Plan	3D	Back
KCL					

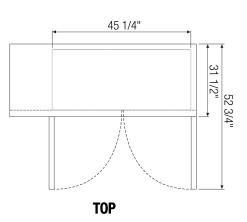


PLAN VIEW



SIDE

FRONT



## **ACCESSORIES & OPTIONS**

Part Number	Description
Additional Shelving	Contact Everest Refrigeration for more information.
AJL03-00	Interchangeable Leg for Caster
BKSPL03-00	4" High (59-1/2" Long) Backsplash
CASA3-01	3" Overall Height Caster Assembly - (2) Front (2) Rear
0\$03-00	Standard Double Overshelf 12" Depth x 60" Length

(†)Based on evaporating temperature of 23°F (-5°C) & condensing temperature of 131°F (55°C). (►) Product capacity is calculated based on standard industry figures. (★) Reference plan view for clarification on caster/unit height. If dimensions and capacity are critical, please contact Everest Refrigeration. Blizzard R290 replacement is at the sole discretion of Everest Refrigeration. Specifications subject to change without notice.

VER. 8/6/2019