

SIDE MOUNT GLASS DOOR **UNDERCOUNTER REFRIGERATOR** SIDE MOUNTED CONDENSING UNIT

Project Name:	
Project Location:	
Model #:	Quantity:
Available Warehouse:	

ET Series

Model: ETGR2





Refrigeration System

- Side mounted, self-contained and fully detachable Blizzard R290 condensing unit uses environmentally friendly, EPA-compliant R290 refrigerant with zero (0) Ozone Depletion Potential (ODP) and three (3) Global Warming Potential (GWP). Blizzard R290 is easily replaceable and requires no on-site brazing.
- Electronically commutated (ECM) fan motors achieve rapid cooling with less energy consumption.
- Full-length air duct system ensures optimal circulation of cold air.
- · Time-initiated and temperature-terminated auto defrost cycle for seamless operation.
- · Large capacity, corrosion-resistant condenser and evaporator coils.
- Self-maintaining, energy-efficient condensate drain pan requires no external drains or electric heaters.

 High performance, auto-reverse condenser fan motor supports compressor ventilation and condenser coil cleaning. Refer to owner's manual for full maintenance instructions.
- Pressure relief devices allow smooth access to cabinet interior when reopening doors.
- · Pre-wired and ready to plug, 115V/60Hz/1Ph, NEMA 5-15P.

Cabinet Construction

- · Heavy duty stainless steel interior / exterior with rounded corners for a hazard-free workspace.
- Open spaced interior with no walls between compartments.
- · 16 gauge, high quality stainless steel worktop.
- · Galvanized steel bottom and rear.
- · 2.5" thick high density polyurethane insulation.
- · Four 5" swivel casters with locks on front set.

Lighting

· Energy efficient silicone coated and shatter-proof LED lighting provides bright, high color illumination with low heat output.

Doors

- Low emissivity double glass panes reflect UV rays for efficient cooling.
- Gray PVC door frames.
- Self-closes by weight.
- · Removable doors and stainless steel door tracks make cleaning an easy process.

- · Two epoxy coated, steel wire shelves per section.
- Height adjustable stainless steel clips.

Temperature Control

- · Multi-function digital controller with easy to read LED display.
- · Factory preset temperature, 35°F. Temperature setting range from 33°F to 54°F.
- Audible overheat protection alarm for compressor and condenser coil.

Options

- · 4" high stainless steel backsplash for worktop application.
- Additional shelving.
- · 3" swivel casters with locks.
- 3.5" 6" height-adjustable and interchangeable legs.
- NSF Certified Stainless Steel Double Overshelf.

Operating temperature range is 33°F ~ 54°F























Please visit our website for updated Energy Efficiency information

Ref/	Doors	Capacity	Shelves	Refrigerant	НР	Power V-Hz-Ph	Power	Amps	Crated	Exterior Dimensions		
Frz/Dual	50010	Cu. Ft.	CHOIVES	Homigorant			Allips	Weight	L	D	H*	
REF	2	18	4	R-290	1/3	115-60-1	2.5	308 lbs (140kg)	59.25" (1505mm)	31.5" (800mm)	29.25" (743mm)	



SIDE MOUNT GLASS DOOR UNDERCOUNTER REFRIGERATOR

SIDE MOUNTED CONDENSING UNIT

ET Series Model: ETGR2

DIMENSIONAL DATA				
External Dimensions	L	59.25" (1505mm)		
	D	31.5" (800mm)		
	H*	29.25" (743mm)		
Crated Weight		308 lbs. (140kg)		
Doors/Drawers/Lids		2		

STORAGE DATA

Max Weight Support (LBS)

Net Capacity Cu. Ft. ►	18
Shelves	4
Barrels	-
20 oz. Bottles	-
12 oz. Bottles	-
12 oz. Cans	-
8" Mugs	-
# of Pans (Top)	-
# of Pans (Drawer)	-
Dividers	-
Trays	-

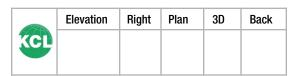
ELECTRICAL DATA

Voltage	115-60-1
Full Load Amperage	2.5A
Feed Wires with Ground	3
Cord Length	9ft
NEMA Plug Type	(i) NEMA 5-15P

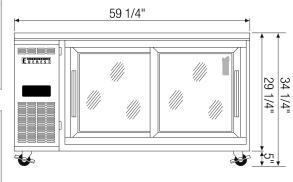
REFRIGERATION DATA

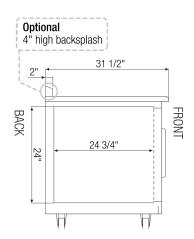
Compressor Mounting	Side
Refrigerant	R-290
Compressor HP	1/3
BTU/HR [†]	2311

KEY

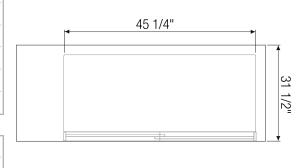


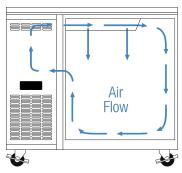
PLAN VIEW





FRONT





SIDE

TOP

AIRFLOW

ACCESSORIES & OPTIONS

Part Number	Description
Additional Shelving	Contact Everest Refrigeration for more information.
AJL03-00	Interchangeable Leg for Caster
BKSPL03-00	4" High (59-1/2" Long) Backsplash
CASA3-01	3" Overall Height Caster Assembly - (2) Front (2) Rear
0S03-00	Standard Double Overshelf 12" Depth x 60" Length