

### 24" DEEP GLASS DOOR BACK BAR & **DIRECT DRAW KEG REFRIGERATOR**

Project Name:	
Project Location:	
Model #:	Quantity:
Available Warehouse:	

#### Model: EBD3-BBG-24 **EBD Series**





### Refrigeration System

- Side mounted, self-contained and fully detachable Blizzard R290 condensing unit uses environmentally friendly, EPA-compliant R290 refrigerant with zero (0) Ozone Depletion Potential (ODP) and three (3) Global Warming Potential (GWP). Blizzard R290 is easily replaceable and requires no on-site brazing.
- Electronically commutated (ECM) fan motors achieve rapid cooling with less energy consumption.
- Full-length air duct system ensures optimal circulation of cold air.
- · Time-initiated and temperature-terminated auto defrost cycle for seamless operation.
- · Large capacity, corrosion-resistant condenser and evaporator coils.
- Self-maintaining, energy-efficient condensate drain pan requires no external drains or electric heaters.
  High performance, auto-reverse condenser fan motor supports compressor ventilation and condenser coil cleaning. Refer to owner's manual for full maintenance instructions.
- Pre-wired and ready to plug, 115V/60Hz/1Ph, NEMA 5-15P.

### **Cabinet Construction**

- $\cdot$  Heavy duty stainless steel countertop with textured laminate, black vinyl exterior.
- · Open spaced interior with no walls between compartments.
- Galvanized steel interior walls and high quality stainless steel floor.
- 1 3/4" thick high density polyurethane insulation.
- Built-in caster thread receptacles for all models.

### Liahtina

· Shielded LED bar lighting with on/off switch provides bright, high color illumination at lower heat output.

- · Textured laminate, black vinyl exterior with galvanized steel interior and 1" thick high density polyurethane insulation for solid doors. Black PVC frames with low emissivity double glass panes for glass doors.
- Snap-in magnetic door gasket make cleaning and replacement an easy process.
- · High strength, recessed door handles for solid doors. High strength, die-cast door handles for glass doors.
- Pre-installed door locks keep your items safe from theft.

### **Draft Arms**

· One single faucet 3" diameter, stainless steel draft arm with matching air distributor. Fully insulated and NSF certified.

### Shelving

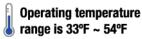
- · Two epoxy coated, steel wire shelves.
- · Height adjustable stainless steel clips.

### Temperature Control

- · Multi-function digital controller with easy to read LED display.
- Factory preset temperature, 35°F.
- Temperature setting range from 33°F to 54°F.
- · Audible overheat protection alarm for compressor and condenser coil.

### **Options**

- · Dual or triple faucet draft arms and matching air distributors.
- 3" or 5" swivel casters with locks.
- · 3.5" 6" height-adjustable and interchangeable legs.

























Please visit our website for updated Energy Efficiency information

Ref	Ref/ Frz/Dual Doors	Doors	Capacity			Shelves Refrigerant	HP	Power	Amps	Crated	Exterior Dimensions				
Frz/D			Cu. Ft.	Barrels	12 oz. Cans	12 oz. Bottles				V-Hz-Ph		Weight	L	D	H*
REF		1(SD) 1 (GD)	20	(1) 1/2 (1) 1/4 Slim	315	210	2	R-290	1/4+	115-60-1	3.5	326 lbs (148kg)	68" (1727mm)	24.5" (622mm)	37.25" (946mm)



## 24" DEEP GLASS DOOR BACK BAR & **DIRECT DRAW KEG REFRIGERATOR**

### Model: EBD3-BBG-24 **EBD Series**

DIMENSIONAL DATA				
	L	68" (1727mm)		
<b>External Dimensions</b>	D	24.5" (622mm)		
	H*	37.25" (946mm)		
Crated Weight	326 lbs. (148kg)			
Doors/Drawers/Lids	1(SD) 1(GD)			
Max Weight Support (	-			

### STORAGE DATA

Net Capacity Cu. Ft. ►	20
Shelves	2
Barrels	(1) 1/2 (1) 1/4 Slim
20 oz. Bottles	-
12 oz. Bottles	210
12 oz. Cans	315
8" Mugs	-
# of Pans (Top)	-
# of Pans (Drawer)	-
Dividers	-
Trays	-

### **ELECTRICAL DATA**

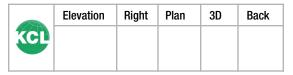
Voltage	115-60-1
Full Load Amperage	3.5A
Feed Wires with Ground	3
Cord Length	9ft
NEMA Plug Type	(i) NEMA 5-15P

### REFRIGERATION DATA

Compressor Mounting	Side
Refrigerant	R-290
Compressor HP	1/4+
BTU/HR †	1926

### **KEY**

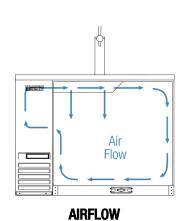
D	Door	R	Refrigerator
L	Lid	REF	Refrigerator
H	Half Door	F	Freezer
FD	Full Door	FRZ	Freezer
SD	Solid Door	DUAL	REF/FRZ Combo
GD	Glass Door	DR	Drawer



### 34" 34" Y 15 1/4" /// 37 1/4" 22 3/4" 22 3/4" **Bottles** 1/4 **Beer Kegs** & Cans **FRONT SIDE**

**PLAN VIEW** 

# 68" 53 1/2" 24 1/2" (() **TOP**



24 1/2" 12 7/8'

11 3/4"

20 3/4"

### **ACCESSORIES & OPTIONS**

Part Number	Description
<b>Additional Shelving</b>	Contact Everest Refrigeration for more information.
AJL03-00	Interchangeable Leg for Caster
CASA3-01	3" Overall Height Caster Assembly - (2) Front (2) Rear
CASA5-01	5" Overall Height Caster Assembly - (2) Front (2) Rear
OAD01-00	2 Way Air Distributor
OAD02-00	3 Way Air Distributor
ODA01-00	Single Faucet NSF Stainless Steel Draft Arm
ODA02-00	Dual Faucet NSF Stainless Steel Draft Arm
ODA03-00	Triple Faucet 3" NSF Stainless Steel Draft Arm