

Specifications

F.O.B St. Louis, Missouri 63102



613Q-E1V (Shown w/optional casters)

OPTIONS:

- Stainless steel interior
- 27" stainless steel angular legs
- Open leg base, stainless steel, w/rack guides
- Stainless steel back enclosure panel
- Seismic feet
- ☐ Field stacking kit
- ☐ High Voltage (380/415/440/480)
- Casters
- Porcelain drip tray
- Extra oven racks standard and deep depth
- Prison package tamper proof screws, lexan hinged cover with lockable clasp
- Extended warranty

AGENCY LISTINGS:



DUKE MANUFACTURING CO. 2305 N. Broadway St. Louis, MO 63102

800.735.3853 Toll Free 314-231-1130 In Missouri 314.231.5074 Fax www.dukemfg.com

Approvar otamp(s).								

PRUDUCI INFUKWIATIUN:									
PROJECT: _									
TEM:									
QUANTITY:									

MODFI:

Duke Convection Ovens - "Q" Series Single Section - Standard Depth - Electric

☐ 6130-E1 Single section, standard depth

STANDARD FEATURES:

Annroval Stamn(s)

- 6 racks/13 rack positions
- Porcelain interior finish
- 50/50 stainless steel doors
- Double pane glass both doors
- 27" angular painted legs

OVEN SECTION:

- Stainless steel front, sides and top
- 1-1/2" insulation on bottom, sides and back
- 3" insulation on top

OVEN CONTROLS:

- "V" Basic snap action thermostat (200°- 500°F), 60 minute electric dial timer with continuous sound buzzer. 2-speed fan
- "XX" Solid state digital time and temperature controls, 12-hour countdown timer, Cook and Hold feature, 2-speed fan, Pulse fan capability
- "ZZ" 10 programmable menu buttons, 5-rack ID timers, computerized digital time and temperature controls, Cook and Hold feature, 2-speed fan, Pulse Fan capacity

SHORT FORM SPECIFICATIONS:

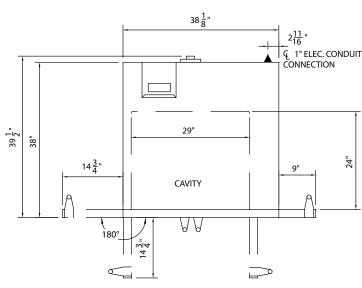
Duke Convection Ovens - "Q" Series - Electric - Single Section

- Standard Depth. Unit shall have stainless steel exterior front, sides, door, top, interior door liners and door gaskets. Bottom, back and sides, to be fully insulated with 1-1/2" thick board type insulation, top to have 3" thick insulation. Interior shall be porcelain enameled interior, with 6 racks and 13 rack positions and 7/8" radius coved corners. Each oven section shall be heated with 11 KW input, with 1/2 HP, 2-speed blower motor. Fuse protected against overload. An ON-OFF-COOL DOWN switch shall be supplied. Doors shall be 50/50 independently opening, stainless steel with double pane glass in both doors mounted on full length solid stainless steel shafts and bronze bushings for each door. Interior lighting to be (2) 50 watt, 115v bulbs. Legs shall be angular 27" high painted, with adjustable feet. Overall dimensions of unit shall be: 60" height, including 27" legs, 38" width, depth of 39-1/2" and cavity dimensions of 29"W x 24"H x 24"D.

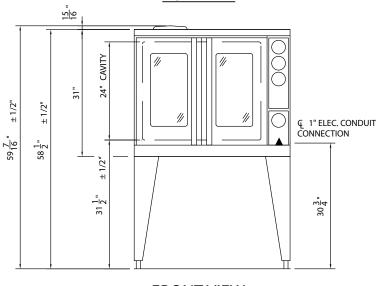
DUKE CONVECTION OVENS "O" SERIES - ELECTRIC - STANDARD DEPTH

☐ 6130-E1 Single section, standard depth

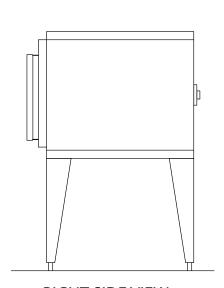
Electrical Specifications - Per Section									
	208V Amps	240V Amps	480V Amps	KW					
1 Phase	52.8	45.8	n/a	10.0					
3 Phase	30.5	26.5	13.3	10.0					
▲ - Flectronic connection point									



TOP VIEW



FRONT VIEW



RIGHT SIDE VIEW

DIMENSIONS:

FREIGHT CLASS: 85

	Depth front view		Width		Height top view		Cube ft.	Weight	
Model	in	cm	in.	cm	in.	cm	crated	lbs	kg
613Q-E1	39-1/2	100.3	38	96.5	60	152.4	59.6	505	230.0



DUKE MANUFACTURING CO. 2305 N. Broadway St. Louis, MO 63102

800.735.3853 Toll Free 800.231.1130 In Missouri 314.231.5074 Fax www.dukemfg.com